

Year 4 Knowledge Organiser: Good Vibrations.



"ATTERSLE"	Year	4 Knowledge Organiser: Good Vibrations.	TERSLEY
	Key Vocabulary	Key Knowledge	
vibration	A movement backwards and forwards.	Sound is a type of energy. Sounds are created by vibrations. The louder the sound, the bigger the vibration.	re
sound wave	Vibrations travelling from a sound source.		
volume	The loudness of a sound.		SAF
amplitude	The size of a vibration. A larger amplitude = a louder sound.		(V)
pitch	How low or high a sound is.		2
The size of the vibration is called the amplitude.	loud	Pitch is a measure of how high or low a sound is. A whistle being blown creates a high-pitched sound. A rumble of thunder is an example of a low-pitched sound.	,
Louder sounds have a larger amplitude, and quieter sounds have a smaller			
amplitude.	quiet	Faster vibrations = higher pitch = lower pitch	.S
You can change pitch of a sound in diffe ways depending on the typ of instrument you are playing.		auses faster vibrations for the larger state of the larger state o	



Year 4 Knowledge Organiser: Good Vibrations.



/ 84		
	Key Vocabulary	
ear	An organ used for hearing.	
particles	Solids, liquids and gases are made of particles. They are so small we are unable to see them.	
distance	A measurement of length between two points.	
soundproof	To prevent sound from passing.	
absorb sound	To take in sound energy. Absorbent materials have the effect of muffling sound.	
vacuum	A space where there is nothing. There are no particles in a vacuum.	
eardrum	A part of the ear which is a thin, tough layer of tissue that is stretched out like a drum skin. It separates the outer ear from the middle and inner ear. Sound waves make the eardrum vibrate.	

Key Knowledge

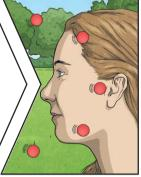
Sound can travel through solids, liquids and gases. Sound travels as a wave, vibrating the particles in the medium it is travelling in. Sound cannot travel through a vacuum.

When you hit the drum, the drum skin vibrates. This makes the air particles closest to the drum start to vibrate as well.



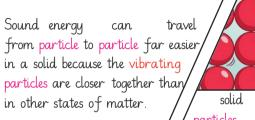
The vibrations then pass to the next air particle, then the next,


This carries on until the air particles closest to your ear vibrate, passing the vibrations into your ear.



Inside your ear, the vibrations hit the eardrum and are then passed to the middle and then the inner ear. They are then changed into electrical signals and sent to your brain. Your brain tells you that you are hearing a sound.







If you throw a stone in a pond, it will produce ripples. As the ripples spread out across the pond, they become smaller.

When sound vibrations spread out over a distance, the sound becomes quieter, just like ripples in a pond.

